Fiberty Pumps®

GR-Series

Guide Rail System

Features:

• 2" or 3" discharge FNPT

Heavy cast iron construction

 Rugged one rail design with auto-guide feature

 1-1/4" guide pipe FNPT (guide rail pipe not included)

Heavy duty nitrile sealing grommet

Upper cast iron rail support
bracket provided

 Powder coated for corrosion resistance





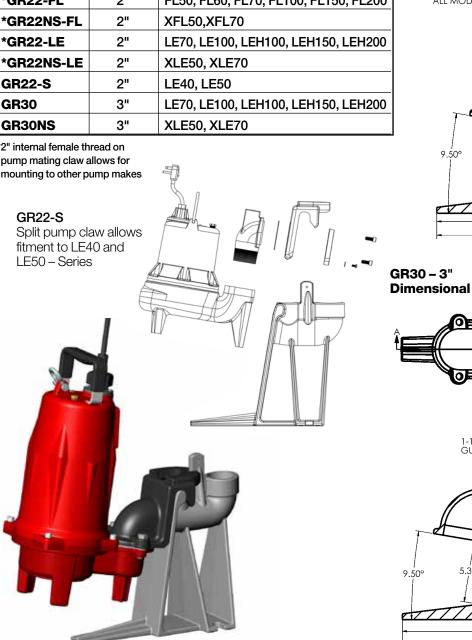
"NS" non-sparking models feature a bronze claw for installation in hazardous locations and fitment with X-Series pumps.

innovate. evolve.

GR-Series Guide Rails Specifications and Dimensional Data

Material: Class 25 Gray Cast Iron (Bronze claw on "NS" models) GR22 - 2" **Dimensional Data** Weight: GR22 - 38 lbs. GR30 - 46 lbs. Seal: Heavy Duty Nitrile Rail Size: 11/4" (Not Included) Discharge: GR22 - 2" Female NPT, GR30 - 3" Female NPT Maximum Pump Weight: 250 lbs. Upper Rail Support: Class 25 Gray Cast Iron Rail Support Bolts: Stainless Steel UPPER RAIL SUPPORT BRACKET **MODELS:** DISCHARGE SERIES *GR22-FL 2" FL50, FL60, FL70, FL100, FL150, FL200 ALL MODELS *GR22NS-FL 2" XFL50.XFL70 *GR22-LE 2" LE70, LE100, LEH100, LEH150, LEH200 *GR22NS-LE 2" **XLE50, XLE70 GR22-S** 2" LE40, LE50

*2" internal female thread on pump mating claw allows for mounting to other pump makes

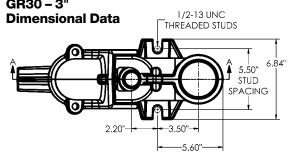


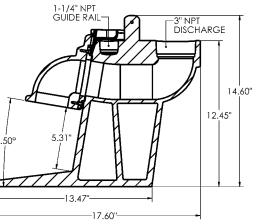
Specifications are subject to change without notice.

6.84 5.50" STUD spaçıng Ł -2.06" 3.56" 1-1/4" NPT GUIDE RAII -2'' NPT DISCHARGE 14.60" 12 44 -13.48 15.56

1/2-13 UNC

THREADED STUDS





Liberty Pumps • 7000 Apple Tree Avenue • Bergen, New York 14416 • Phone 800-543-2550 Fax (585) 494-1839 Copyright © Liberty Pumps, Inc. 2015 www.libertypumps.com